Template periodic disclosure for the financial products referred to in Article 8, paragraphs 1, 2 and 2a, of Regulation (EU) 2019/2088 and Article 6, first paragraph, of Regulation (EU) 2020/852

Product name: Rivertree Fd – Strategic Balanced Legal entity identifier: 222100SQP0565SLYHP38

Environmental and/or social characteristics

Did this financial product have a sustainable investment objective? Yes It made sustainable x It promoted Environmental/Social (E/S) characteristics and investments with an while it did not have as its objective a environmental objective: % sustainable investment, it had a proportion of in economic activities that 33.37% of sustainable investments qualify as environmentally with an environmental objective in economic sustainable under the EU Taxonomy activities that qualify as environmentally sustainable under the EU Taxonomy in economic activities that do with an environmental objective in not qualify as environmentally economic activities that do not qualify as sustainable under the EU environmentally sustainable under the EU Taxonomy Taxonomy with a social objective Х It made sustainable investments It promoted E/S characteristics, but did not make any sustainable investments with a social objective: ___%

Sustainable investment means an investment in an economic activity that contributes to an environmental or social objective, provided that the investment does not significantly harm any environmental or social objective and that the investee companies follow good governance practices.

The EU Taxonomy is a classification system laid down in Regulation (EU) 2020/852, establishing a list of environmentally sustainable economic activities.

That Regulation does not include a list of socially sustainable economic activities. Sustainable investments with an environmental objective might be aligned with the Taxonomy or not.



To what extent were the environmental and/or social characteristics promoted by this financial product met?

The following environmental and social characteristics were promoted by the Sub-Fund during the reporting period:

- Adherence of investee companies to internationally recognised standards related to human rights, labour rights, the environment, and anti-corruption.
- Limiting the significant negative impact related to the use of controversial weapons.
- Limiting investments in sovereigns that are subject to EU arms embargoes;
- Making a minimum proportion of sustainable investments in accordance with Kredietrust's proprietary sustainable investment framework.

To do this, the Sub-Fund applied the following binding elements as defined in the investment process:

Sustainability indicators measure how the environmental or social characteristics promoted by the financial product are

attained.

- 1. For investments in a single asset class:
 - a. The exclusion criteria applied to all investments.
 - b. All investments in companies had to comply with the principles of the United Nations Global Compact.

2. For investments in funds:

- a. They had to achieve a minimum score in the sustainability due diligence process in order to be invested by the Sub-Fund, based on the assessment of the five pillars of the sustainability due diligence process (intentionality, portfolio characteristics, research, active ownership and transparency).
- b. Funds were also required to have an active shareholding policy with respect to investments in companies, where possible and practicable, namely voting activities and engagement practices for shares, and engagement practices for corporate bonds.

How did the sustainability indicators perform?

The Sub-Fund used the following sustainability indicators to measure the attainment of each environmental or social characteristic promoted by the Sub-Fund:

- Adherence of investee companies to the United Nations Global Compact: 67.04%
 (0.26% did not meet the criteria for this sustainable indicator and for 32.70%
 there was no relevant data to measure this indicator because of the nature of the
 investment, such as sovereign bonds and cash or absence of data).
- Involvement of investee companies in controversial weapons: 0.06% (For 32.70% there was no relevant data to measure this indicator because of the nature of the investment, such as sovereign bonds and cash or absence of data).
- Investments in sovereigns that are subject to EU arms embargoes: 0%
- Proportion of sustainable investments in accordance with Kredietrust's proprietary sustainable investment framework: 33.37%

These sustainability indicators were measured as a percentage of investments of the Sub-Fund. They have not been subject to assurance provided by an external auditor or reviewed by a third party. The above information are based on the Sub-Fund's investments as of 31 December 2024. At the time of creation of this document, it was not known whether this information should be calculated based on the holdings at the end of the reference period only or or on multiple dates of the period. Depending on any future regulatory guidance, more measurement dates may be used for calculations in the reporting of subsequent reference periods.

...and compared to previous periods?

Sustainability indicator	2022	2023	2024
Adherence of investee companies to the United Nations Global Compact	59.80%	62.76%	67.04%

Involvement of investee companies in controversial weapons	0%	0.08%	0.06%
Proportion of sustainable investments in accordance with Kredietrust's proprietary sustainable investment framework	32.38%	36.11%	33.37%
Investments in sovereigns that are subject to EU arms embargoes	N/A	N/A	0%

What were the objectives of the sustainable investments that the financial product partially made and how did the sustainable investment contribute to such objectives?

The objective of the sustainable investments made by the Sub-Fund was to contribute to the transition to a more sustainable economy by investing in issuers or projects whose substantial economic activities contributed to that transition, without doing significant harm in other areas. This proportion of 33.37% is linked to various environmental and social objectives including, but not limited to, at least one of the following areas:

- Climate action (Environmental)
- Healthy ecosystems (Environmental)
- Resource protection (Environmental)
- Providing access to basic needs (Social)
- Human capital development (Social)

The sub-fund only invested in third party funds after completion of a fund sustainability due diligence assessment. This further included assessing whether the sustainable investment objectives of the third party funds are aligned with the sustainable investment objectives of KTL's sustainable investment framework.

The sub-fund didn't make sustainable investments that contributed to any of the environmental objectives as defined and set out in Article 9 of the EU Taxonomy Regulation.

How did the sustainable investments that the financial product partially made not cause significant harm to any environmental or social sustainable investment objective?

Single line investments needed to meet the criteria related to significant harm in order to qualify as a sustainable investment. These criteria were: meeting specific thresholds related to adverse impacts and operating in line with the OECD Guidelines for Multinational Enterprises and the UN Guiding Principles on Business and Human Rights.

Where sustainable investments were made via funds, these funds needed to have policies in place related to their own research and investment process to ensure there is no significant harm, at least by considering adverse impacts and by such investments being aligned with the OECD Guidelines for Multinational Enterprises and the UN Guiding Principles on Business and Human Rights.

_ How were the indicators for adverse impacts on sustainability factors taken into account?

Principal adverse impacts are the most significant negative impacts of investment decisions on sustainability factors relating to environmental, social and employee matters, respect for human rights, anticorruption and antibribery matters.

For single line sustainable investments, the indicators for adverse impacts on sustainability factors were taken into account to ensure sustainable investments did not cause significant harm to any environmental and social objectives. Specific thresholds were set for corporate Principal Adverse Impacts (PAIs) (from Annex I of the SFDR Delegated Regulation (EU) 2022/1288) that were considered relevant to assess significant harm, and for which sufficient robust data or proxies were available. Investments stayed below these thresholds and therefore did not cause no significant harm.

Where sustainable investments were made via funds, these funds needed to have a formal commitment to considering adverse impacts as part of their research and investment process related to sustainable investments, and had to have policies for this.

_ Were sustainable investments aligned with the OECD Guidelines for Multinational Enterprises and the UN Guiding Principles on Business and Human Rights? Details:

The sustainable investments were aligned with the OECD Guidelines for Multinational Enterprises and the UN Guiding Principles on Business and Human Rights.

For single line investments, to ensure alignment with the UN Guiding Principles and OECD Guidelines, research of a specialised external research provider was used. This research provides an opinion on whether a company is violating or at risk of violating one or more of the UN Global Compact principles and the related chapters in the OECD Guidelines and related UN Guiding Principles on Business and Human Rights. When a company was assessed to be in violation, this was considered as significant harm and such investments were therefore not considered sustainable investments.

Where the Sub-Fund has invested in other funds, such funds were expected to structurally consider and apply the abovementioned guidelines in the investment process, in any case for those investments that the fund considered to be sustainable investments.

The EU Taxonomy sets out a "do not significant harm" principle by which Taxonomy-aligned investments should not significantly harm EU Taxonomy objectives and is accompanied by specific Union criteria.

The "do no significant harm" principle applies only to those investments underlying the financial product that take into account the EU criteria for environmentally sustainable economic activities. The investments underlying the remaining portion of this financial product do not take into account the EU criteria for environmentally sustainable economic activities.

Any other sustainable investments must also not significantly harm any environmental or social objectives.



How did this financial product consider principal adverse impacts on sustainability factors?

The Sub-Fund considered the principal adverse impacts on sustainability factors via a combination of methods. Through the Sub-Fund's exclusions a range of adverse impacts were avoided in advance by the Sub-Fund as the exclusion criteria relate to areas for which the adverse impacts are deemed too high to be suitable for investment by this Sub-Fund.

Furthermore, for investments that the Sub-Fund did make, the Sub-Fund had further migitated adverse impacts via structured engagements with issuers (where possible and feasible), and voting (where possible and feasible).

Finally, where the Sub-Fund has invested in funds, these were funds that, where possible and feasible, had a formal policy on how they address principal adverse impacts on sustainability factors.

While all indicators referred to in Table 1 of Annex I of the Regulatory Technical Standards (RTS) of the regulation are directly or indirectly influenced through the different methods and criteria that Kredietrust applies, the indicators that are most explicitly embedded in the KTL Responsible Investment Policy are:

- PAI indicator 4 (companies active in the fossil fuel sector) through the exclusion
 of single lines related to companies that derive more than 10% of revenue from
 thermal coal extraction or power generation.
- PAI indicator 10 (violations of UN Global Compact principles and Organisation for Economic Cooperation and Development (OECD) Guidelines for Multinational Enterprises) through the exclusion of single lines related to companies that are considered to be in violation thereof. Kredietrust's engagements also give attention to the companies that are deemed to be in violation.
- PAI 14 (involvement in controversial weapons) through the exclusion of single lines related to company involvement in controversial weapons.

Please refer to KTL Responsible Investment policy for more information.

For more information on how the Sub-Fund has managed negative impacts via voting and engagement, please refer to <u>Quintet's</u> Active Ownership Report.

Kredietrust is a subsidiary of Quintet Private Bank S.A



What were the top investments of this financial product?

The list includes the investments constituting the greatest proportion of investments of the financial product during the reference period which is: 01 January – 31 December 2024

Largest investments	Sector	% Assets	Country
QMM ACTIVELY MAN US EQ	Multiple Sectors	5,24 %	Ireland
ISHARES II PLC EUR CORP BD ESG	Not applicable	5,03 %	Ireland
QMM AC MA GL INV GR CO BD	Not applicable	4,55 %	Ireland
AMUNDI ETF MSCI USA ESG	Multiple Sectors	4,25 %	Ireland
GOLDMAN SACHS SOV. GREEN	Not applicable	3,43 %	Luxembourg
QMM ACT MA GL HY COR BD	Not applicable	3,00 %	Ireland
ISHARES IV PLC MSCI USA ESG ENH.	Multiple Sectors	2,99 %	Ireland
ISHARES IV PLC MSCI EMU ESG ENH	Multiple Sectors	2,92 %	Ireland
GOLDMAN SACHS EMER MKTS ENH.	Multiple Sectors	2,72 %	Luxembourg
QMM ACTI MAN CONT. EUR EQ	Multiple Sectors	2,63 %	Ireland
HANETF ETC SECURITIES	Not applicable	2,50 %	Ireland
ISHARES IV PLC MSCI EM ESG ENH.	Multiple Sectors	2,49 %	Ireland
INVESCO MARKETS US TREASURY BD	Not applicable	2,25 %	Ireland
ISHARES PLC EUR GOVT BD 1-3YR	Not applicable	2,25 %	Ireland
BNP PARIBAS EASY MSCI PAC EX JPN	Multiple Sectors	2,01 %	Luxembourg

The information in the table above is based on average data calculated on the basis of the Sub-Fund's positions at the end of each quarter of 2024.



Asset allocation describes the share of investments in specific assets.

What was the proportion of sustainability-related investments?

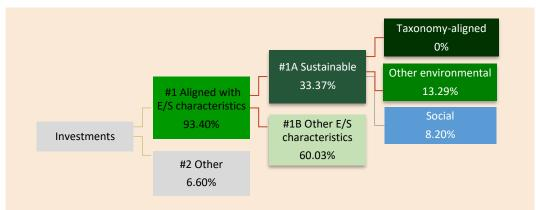
The proportion of sustainability-related investments of the Sub-Fund was 33.37% (compared to 36.11% in 2023 and 32.38% in 2022).

Where investments were made in funds, the percentages of sustainable investments and its subcategories, "Taxonomy-aligned", "Other environmental" and "Social" disclosed by these funds were used in the calculations. The disclosed sustainable investment percentages of third party funds were only used when it was assessed that the sustainable investment objectives of the third party funds are aligned with the sustainable investment objectives of KTL's sustainable investment framework. Where such disclosures were not yet available at the time this document was created, the minimum commitment that these funds disclosed in their pre-contractual disclosures was used as a conservative estimation to calculate the Sub-Fund's asset allocation percentages. Where funds did not disclose any minimum commitments a percentage of 0 was assumed for the respective categories. Since for some funds the only information available was on the percentage of overall sustainable investments but not on its sub-categories, the sum of the sub-categories is lower than the percentage of overall sustainable investments.

The information in this section is based on the Sub-Fund's investments, measured at their Net Asset Value in euros, as at 31 December 2024. At the time of creation of this document, it was not known whether this information should be calculated based on the holdings at the end of the reference period only or or on multiple dates of the period. Depending on any future regulatory guidance, more measurement dates may be used for calculations in the reporting of subsequent reference periods.

What was the asset allocation?

93.40% (compared to 93.23% in 2023 and 90.63% in 2022) of investments were aligned with the environmental and social characteristics of the Sub-Fund. The remaining portion of investments were related to ancillary cash. They also included funds held for diversification purposes (including ETCs and ETFs) that were not aligned with the environmental and social characteristics of the Sub-Fund.



#1 Aligned with E/S characteristics includes the investments of the financial product used to attain the environmental or social characteristics promoted by the financial product.

#20ther includes the remaining investments of the financial product which are neither aligned with the environmental or social characteristics, nor are qualified as sustainable investments.

The category **#1 Aligned with E/S characteristics** covers:

- The sub-category **#1A Sustainable** covers environmentally and socially sustainable investments.
- The sub-category **#1B Other E/S characteristics** covers investments aligned with the environmental or social characteristics that do not qualify as sustainable investments.

In which economic sectors were the investments made ?

Sector	Sub-sector	% Assets
Countries and governments	Central Countries and Governments	7,03%
Cyclical consumer goods	Apparel and Accessories	0,29%
Cyclical consumer goods	Auto and Truck Manufacturers	0,23%
Cyclical consumer goods	Broadcasting	0,42%
Cyclical consumer goods	Department Stores	0,92%
Cyclical consumer goods	Entertainment Production	0,25%
Cyclical consumer goods	Footwear	0,20%
Cyclical consumer goods	Household Electronics	1,07%
Energy	Integrated Oil and Gas	0,40%
Financials	Banks	0,79%
Financials	Corporate Financial Services	2,62%
Financials	Financial and Commodity Market Operators and Service Providers	0,38%
Financials	Multiline Insurance and Brokers	0,77%
Healthcare	Advanced Medical Equipment	0,68%
Healthcare	Managed Healthcare	0,35%
Healthcare	Pharmaceuticals	1,00%
Industrials	Electrical Components and Equipment	0,76%
Industrials	Environmental Services and Equipment	0,23%
Industrials	Heavy Electrical Equipment	0,25%
Industrials	Industrial Machinery and Equipment	0,23%
Investment funds	Collective Investments	73,54%
Non-cyclical consumer goods	Consumer goods conglomerates	0,13%
Non-cyclical consumer goods	Personal Products	1,12%
Raw materials	Commodity Chemicals	0,21%
Raw materials	Specialty Chemicals	0,11%
Real estate	Commercial REITs	0,21%
Technologies	Online Services	1,68%
Technologies	Semiconductor Equipment and Testing	0,45%
Technologies	Semiconductors	1,09%
Technologies	Software	1,71%
Utilities	Multiline Utilities	0,12%

For the following exposures, economic sectors were not applicable and therefore not included in the table above: cash for 0.76%. The information in this section is based on the Sub-Fund's investments as at 31 December 2024.



To what extent were the sustainable investments with an environmental objective aligned with the EU Taxonomy?

The proportion of investments of the whole Sub-Fund in economic activities aligned with the EU taxonomy regulation was 0%. The proportion of investments for each of the environmental objectives defined in the EU taxonomy was as follows:

- (a) climate change mitigation: 0%
- (b) climate change adaptation: 0%
- (c) the sustainable use and protection of water and marine resources: 0%
- (d) the transition to a circular economy: 0%
- (e) pollution prevention and control: 0%
- (f) the protection and restoration of biodiversity and ecosystems: 0%

Figures below 0.50% have been rounded to 0%.

The disclosed figures, in line with the regulatory guidelines, mean that the Sub-Fund has not been able to collect reliable and complete information about the proportion of taxonomy alignment of the investee companies. Quintet decided not to rely in its disclosures of taxonomy alignment on equivalent information based on complementary assessments and estimates. This is because at this moment in time, a significant degree of estimation would be needed, which would hamper the objective of producing a prudent outcome of such equivalent information.

Furthermore, these figures do not consider any taxonomy alignment information disclosed by funds that the Sub-Fund invested in, as the Sub-Fund is not able to determine at this point in time if such disclosures meet the regulatory equivalent information requirements.

Compliance of the Sub-Fundwith the requirements of the EU Taxonomy was not subject to assurance provided by an external auditor.

The Sub-Fund had an exposure of 25.94% to sovereign issuers. The reason for these sovereign exposures is related to risk and diversification considerations. For these sovereign exposures, it was not possible to assess the extent to which they contribute to environmentally sustainable economic activities.

	ancial product emplying with the		•	and/or	nuclear	energy	related
Yes	In fossil gas	In nucl	ear energy				
x - No	III 1033II gas	III IIuci	ear energy				

Taxonomy, the criteria for fossil gas include limitations on emissions and switching to fully renewable power or low-carbon fuels by the end of 2035. For nuclear energy, the criteria include comprehensive safety and waste management rules.

To comply with the EU

Enabling activities directly enable other activities to make a substantial contribution to an environmental objective.

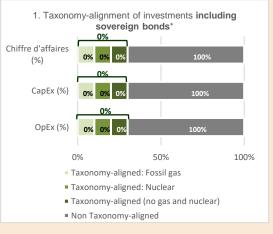
Transitional activities are activities for which low-carbon alternatives are not yet available and among others have greenhouse gas emission levels corresponding to the best performance.

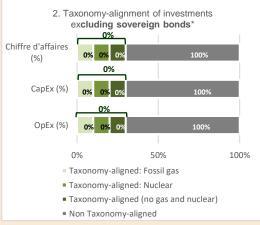
¹ Fossil gas and/or nuclear related activities will only comply with the EU Taxonomy where they contribute to limiting climate change ("climate change mitigation") and do not significantly harm any EU Taxonomy objective see explanatory note in the left hand margin. The full criteria for fossil gas and nuclear energy economic activities that comply with the EU Taxonomy are laid down in Commission Delegated Regulation (EU) 2022/1214.

Taxonomy-aligned activities are expressed as a share of:

- turnover reflecting the share of revenue from green activities of investee companies.
- capital expenditure (CapEx) showing the green investments made by investee companies, e.g. for a transition to a green economy.
- operational expenditure (OpEx) reflecting green operational activities of investee companies.

The graphs below show in green the percentage of investments that were aligned with the EU Taxonomy. As there is no appropriate methodology to determine the taxonomy-alignment of sovereign bonds*, the first graph shows the Taxonomy alignment in relation to all the investments of the financial product including sovereign bonds, while the second graph shows the Taxonomy alignment only in relation to the investments of the financial product other than sovereign bonds.





This graph represents 74.06% of the total investments

* For the purpose of these graphs, 'sovereign bonds' consist of all sovereign exposures.

What was the share of investments made in transitional and enabling activities?

The share of investments made in transitional activities during the reference period was 0%.

The share of investments made in enabling activities during the reference period was 0%.

Figures below 0.50% have been rounded to 0%.

How did the percentage of investments that were aligned with the EU Taxonomy compare with previous reference periods?

2022	2023	2024
0 %	0 %	0%



What was the share of sustainable investments with an environmental objective not aligned with the EU Taxonomy?

The share of sustainable investments with an environmental target that are not aligned with the EU taxonomy was 13.29% (compared to 16.71% in 2023 and 19.22% in 2022).

Where investments were made in funds, the percentages of sustainable investments and its subcategories, "Taxonomy-aligned", "Other environmental" and "Social" disclosed by these funds were used in the calculations. Where such disclosures were not yet available at the time this document was created, the minimum commitment that these funds disclosed in their pre-contractual disclosures was used as a conservative estimation to calculate the Sub-Fund's asset allocation percentages.

are
sustainable
investments with an
environmental
objective that do not
take into account
the criteria for
environmentally
sustainable
economic activities
under Regulation
(EU) 2020/852

Where funds did not disclose any minimum commitments a percentage of 0 was assumed for the respective categories. Since for some funds the only information available was on the percentage of overall sustainable investments but not on its subcategories, the sum of the sub-categories is lower than the percentage of overall sustainable investments.

The Sub-Fund made sustainable investments in economic activities that are not aligned with the taxonomy as the Sub-Fund aimed to make sustainable investments related to environmental objectives without specifically striving to make investments aligned with the EU taxonomy.



What was the share of socially sustainable investments?

The share of sustainable investments with a social objective was 8.20% (compared to 15.02% in 2023 and 10.83% in 2022).

Where investments were made in funds, the percentages of sustainable investments and its subcategories, "Taxonomy-aligned", "Other environmental" and "Social" disclosed by these funds were used in the calculations. Where such disclosures were not yet available at the time this document was created, the minimum commitment that these funds disclosed in their pre-contractual disclosures was used as a conservative estimation to calculate the Sub-Fund's asset allocation percentages. Where funds did not disclose any minimum commitments a percentage of 0 was assumed for the respective categories. Since for some funds the only information available was on the percentage of overall sustainable investments but not on its sub-categories, the sum of the sub-categories is lower than the percentage of overall sustainable investments.



What investments were included under "other", what was their purpose and were there any minimum environmental or social safeguards?

Investments included in the "#2 Other" category, i.e. 6.60% (compared to 6.77% in 2023 and 9.37% in 2022), were related to ancillary cash. They also included funds held for diversification purposes (including ETCs and ETFs) that were not aligned with the environmental and social characteristics of the Sub-Fund. For example, funds with a strategy to invest in sovereign bonds comply under Article 6 of the SFDR and ETC fall into this category. There were no minimum environmental or social safeguards for these investments.



What actions have been taken to meet the environmental and/or social characteristics during the reference period?

When the Sub-Fund invested in individual lines, companies had to adhere to good governance practices. This was assessed at the level of each company, for which the Sub-Fund used specialized external data and research. When the Sub-Fund invested in funds, those funds should have, to the extent possible and feasible, a policy of evaluating and ensuring good governance practices. Where this was not the case, the companies in which these funds invested were analyzed.

The actions taken during the reporting period were as follows:

- Single lines were selected and checked for alignment with the environmental and social characteristics of the Sub-Fund;
- Funds were selected based on their alignment with the environmental and social

characteristics of the Sub-Fund and engagements with fund managers took place to monitor their adherence to their funds' policies;

• In addition, for individual lines, commitments were made in areas, directly and indirectly, related to the environmental and social characteristics of the financial product, such as climate change, human rights and labour rights.



Reference benchmarks are indexes to measure whether the financial product attains the environmental or social characteristics that they promote.

How did this financial product perform compared to the reference benchmark? Not applicable.

- How does the reference benchmark differ from a broad market index?
 Not applicable.
- How did this financial product perform with regard to the sustainability indicators to determine the alignment of the reference benchmark with the environmental or social characteristics promoted?

Not applicable.

- How did this financial product perform compared with the reference benchmark?
 Not applicable.
- How did this financial product perform compared with the broad market index?`
 Not applicable.